

CAF Investor Presentation

May 2020





Table of contents

- 1. CAF Overview
- 2. Response to COVID-19
- 3. Financial Highlights
- 4. Funding Strategy
- 5. Key Investment Factors



CAF Overview



The Development Bank of Latin America

- CAF is a <u>Supranational</u> financial institution owned by Latin American countries
- 50 years financing <u>sustainable development and regional integration</u>
- Leading development bank in financing <u>infrastructure and energy</u> projects in Latin America
- Enjoys <u>Preferred Creditor Treatment</u> in its shareholder countries
- Rated <u>Aa3/A+/A+/AA</u> by Moody's, S&P, Fitch and JCR



Broad Shareholder Base





Preferred Creditor Treatment

The Constitutive Agreement is an International Treaty that grants several privileges and immunities in its member countries

Art. 47: "...assets of the Corporation, wherever they may be, shall enjoy immunity from expropriations, ...

or executive measures carried out by any of the Contracting States."

Art. 48: "The assets of any kind owned by the Corporation may be freely transferred and converted."

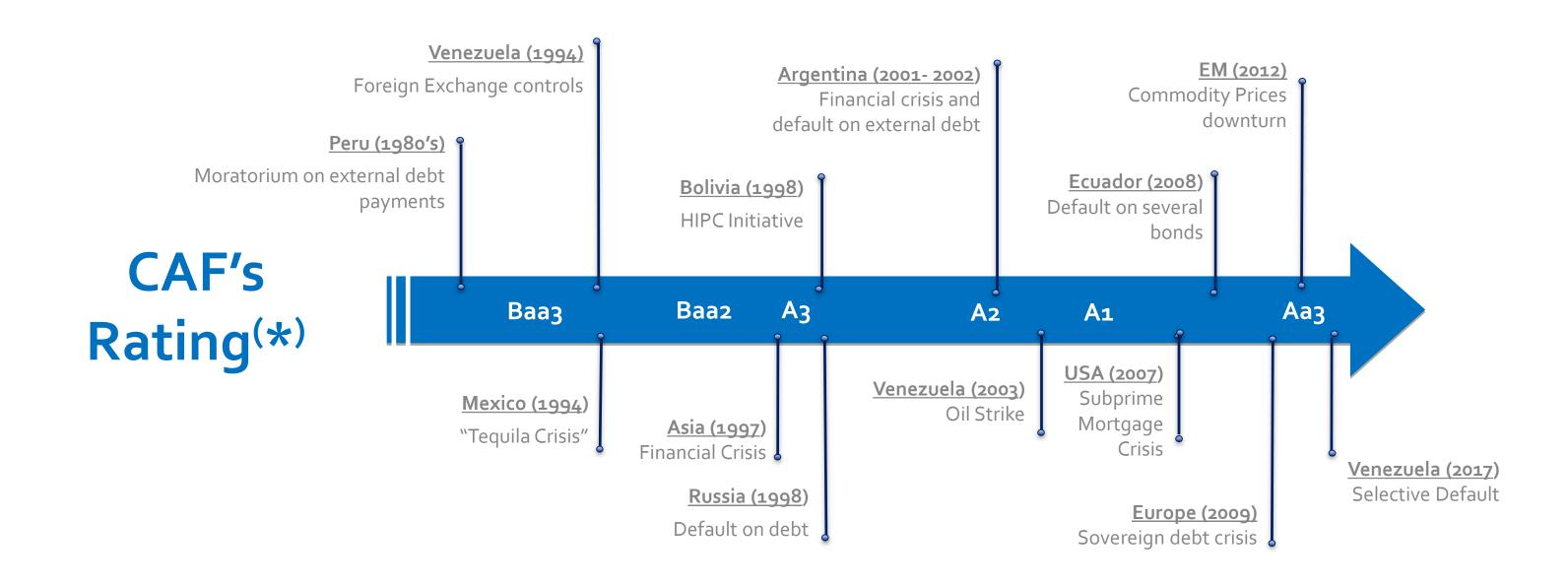
Art. 50: "...assets of the Institution are exempt from all kinds of restrictions, regulations and control and

moratorium measures."

Art. 52: "The Corporation is exempt from all kinds of tax encumbrances..."



Proven Preferred Creditor Treatment





Response to COVID-19



Response to COVID - 19

Committed to provide immediate assistance to our shareholder countries, derived from the COVID 19 outbreak, with the following initiatives:

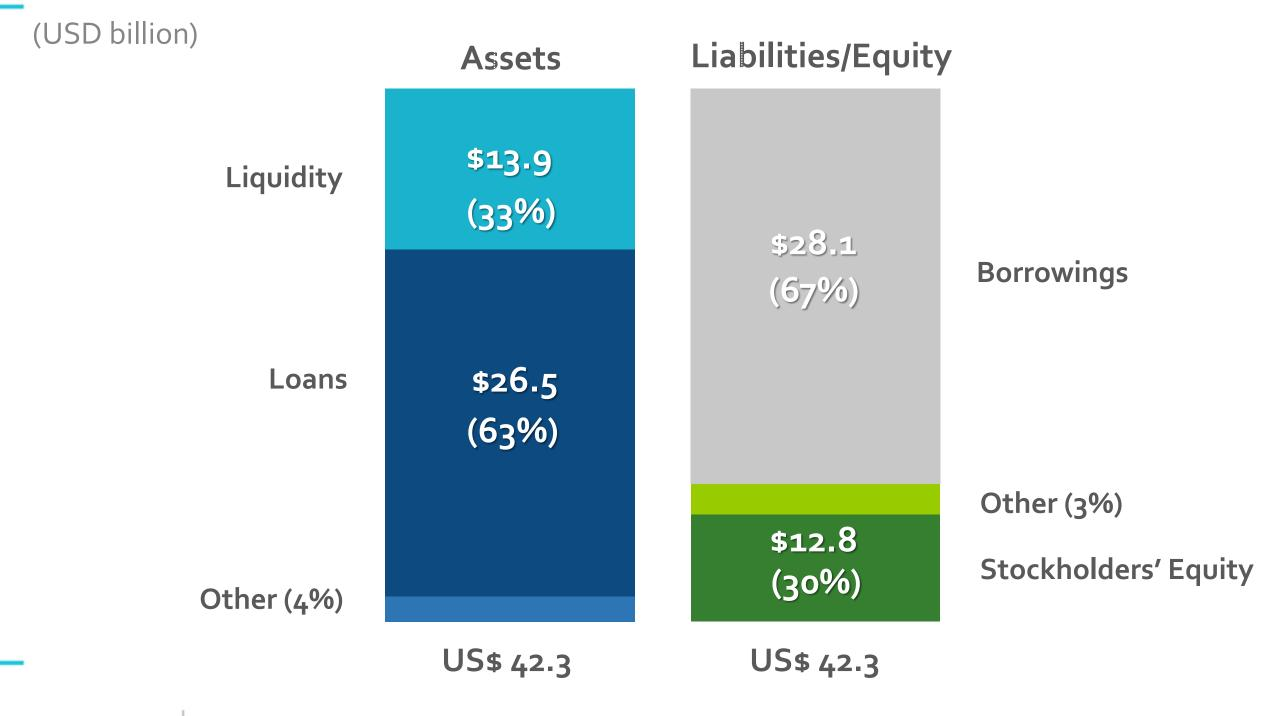
- Emergency credit line of countercyclical nature of up to USD 2.5 billion
- Contingent credit line of up to USD 300 million to provide direct attention to public health systems
- 3 Technical assistance resources of **USD 400 thousand** per country

Help cope with the potential economic and health effects of the outbreak while facilitating adequate risk management

Financial Highlights



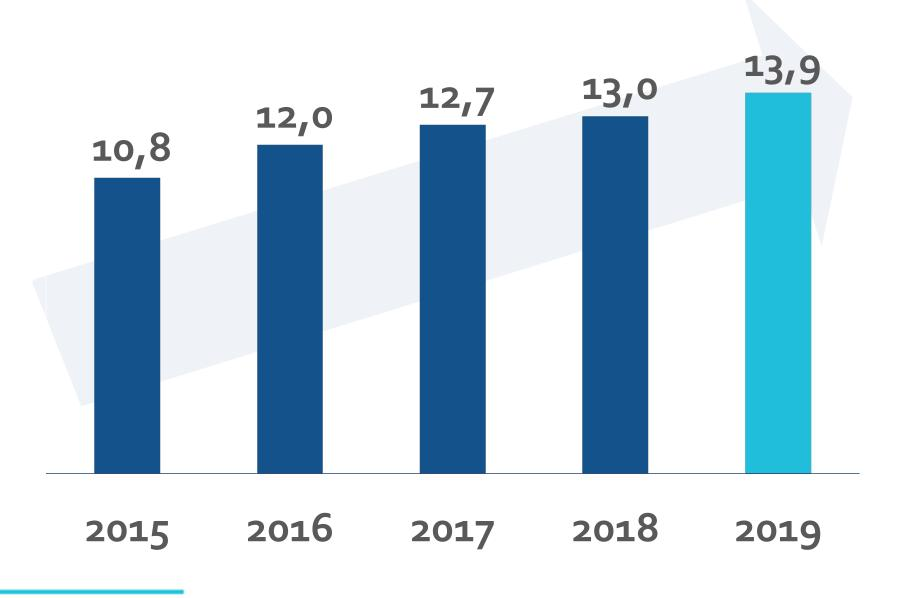
Strong & Liquid Balance Sheet

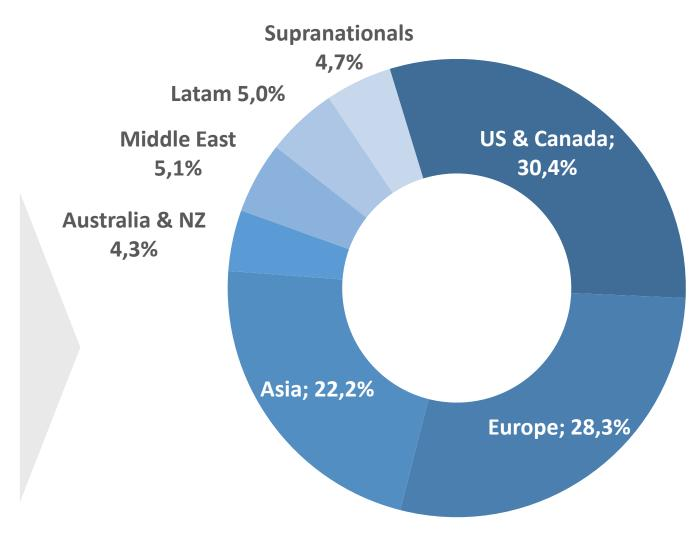




Substantial Liquid Assets

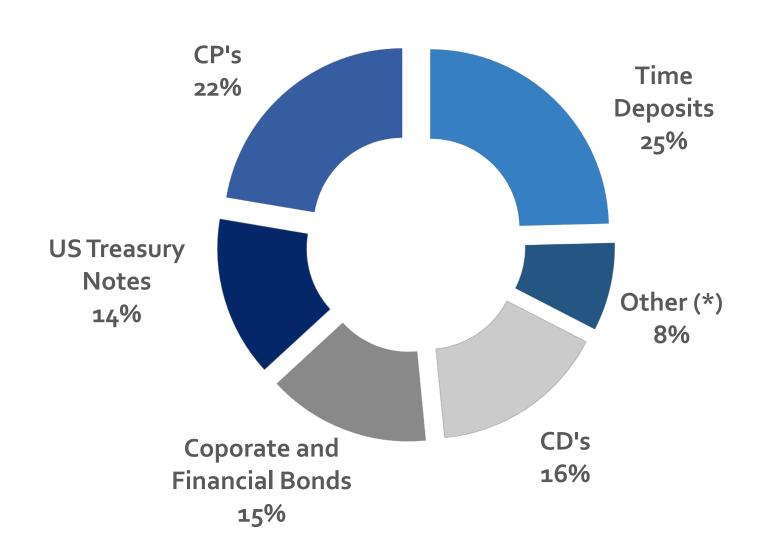
(USD billion)







Short-term and High-rated Liquidity Portfolio



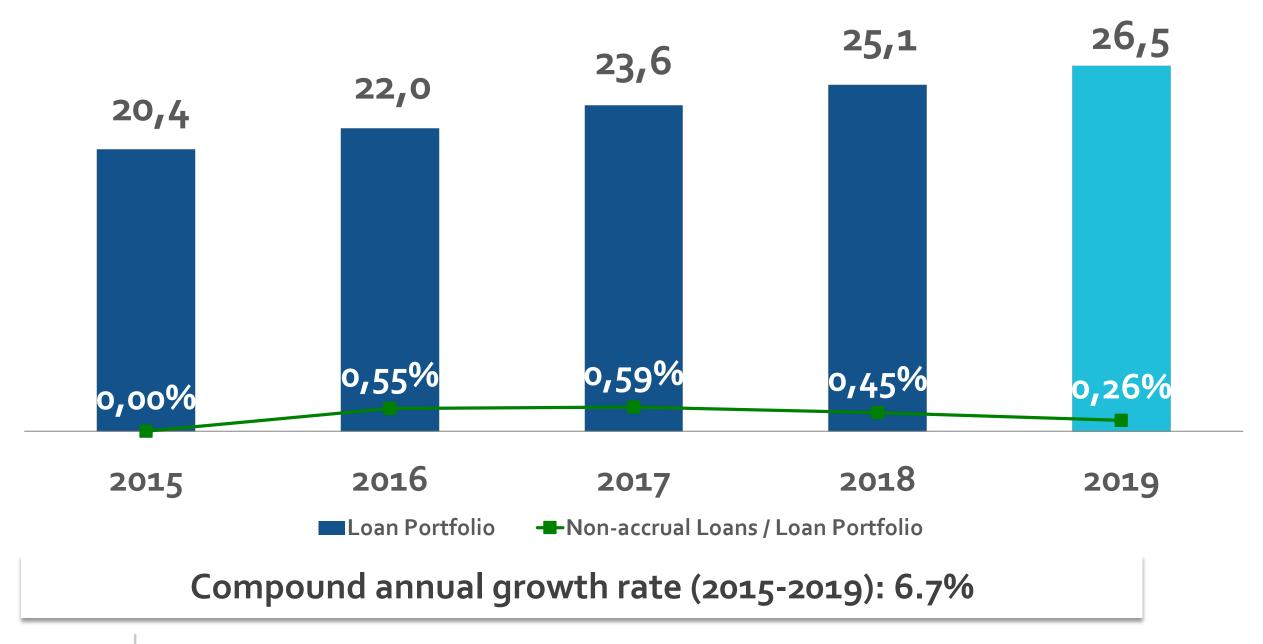
- 96% of liquid assets are rated A-/A3 or above with an overall AA/Aa2 average
- Maximum duration allowed: 1.5 years
- Present duration: 0.5 years

(*) Other correspond to cash and due from banks, liquidity funds and bonds of non-U.S. governments and other government entities.



Consistent Growth and High Quality Loan Portfolio

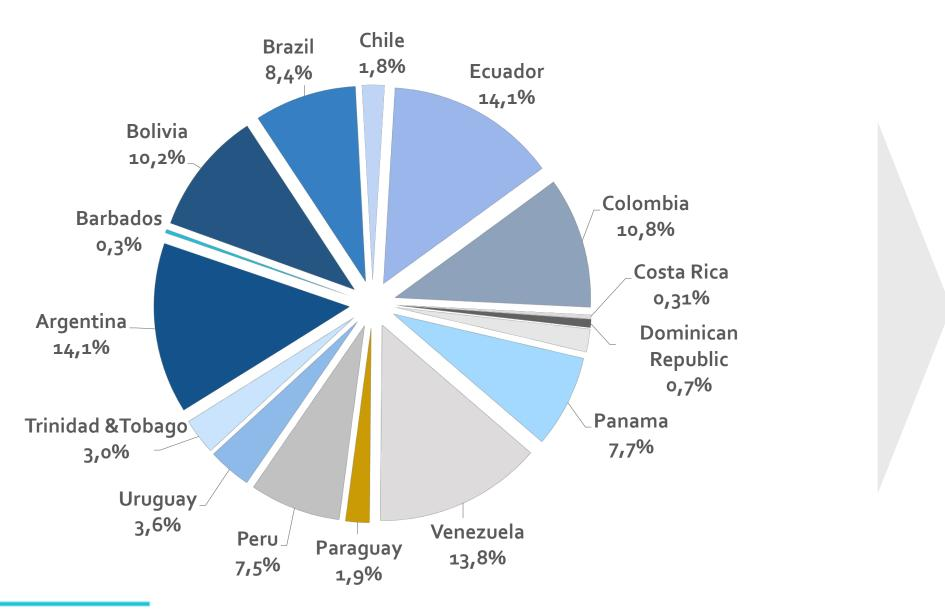
(USD billion)





Diversified Loan Portfolio





Private Sector 15%

Public Sector 85%



Diversified Loan Portfolio

By Industries

30% Infrastructure









28% Social Development



- Transport (road, railway, aerial, maritime)
- Urban mobility
- Telecommunications
- Logistics

- Power generation (hydroelectric, thermal, wind, solar)
- Transmission and distribution

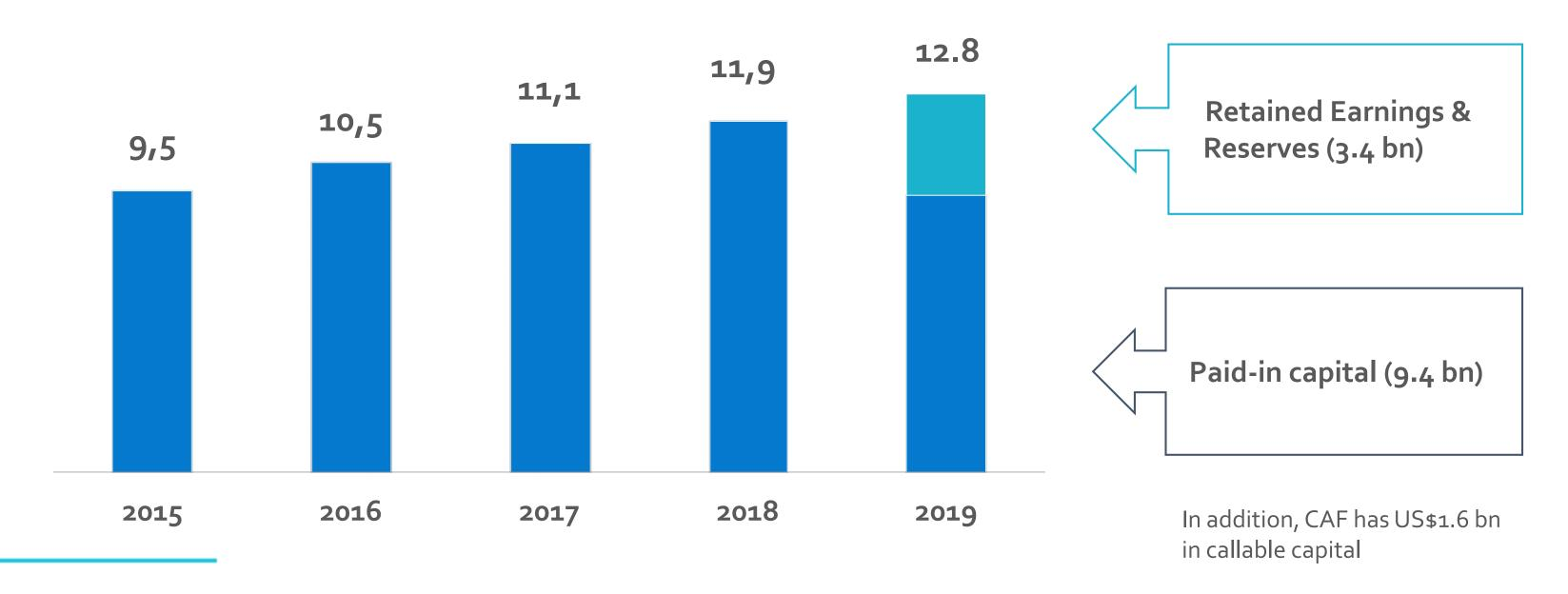
- Water and sanitation
- Urban development
- Education
- Health
- Child nutrition



Figures as of December 31, 2019

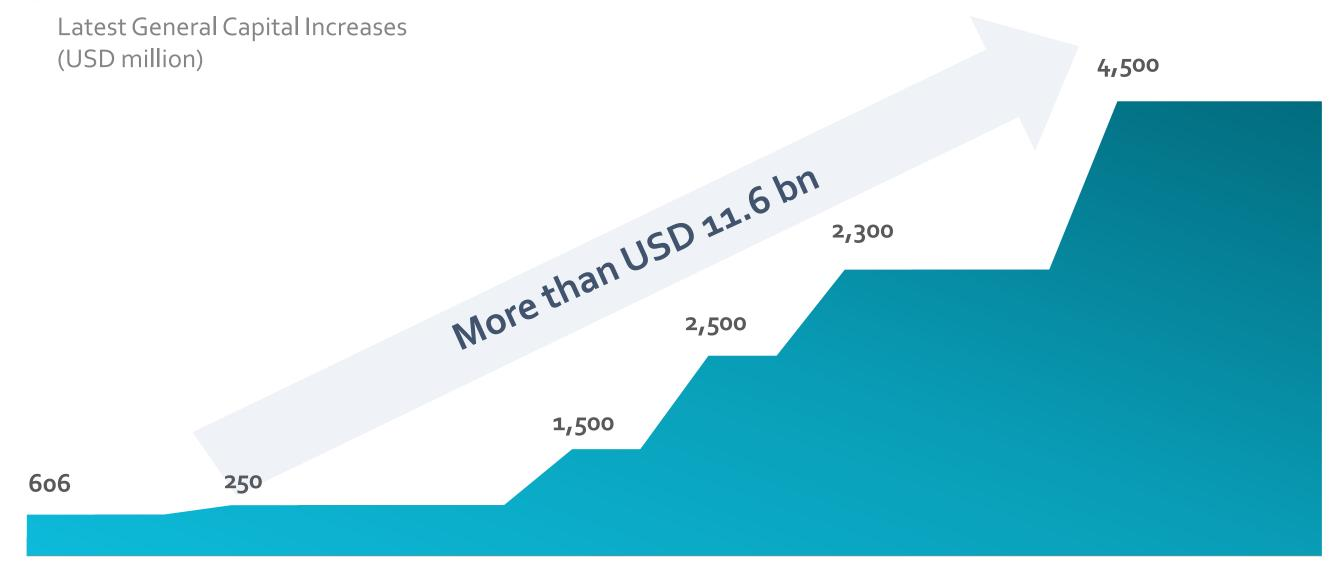
Strong Capital Base

(USD billion)





Continuous Support from Shareholders

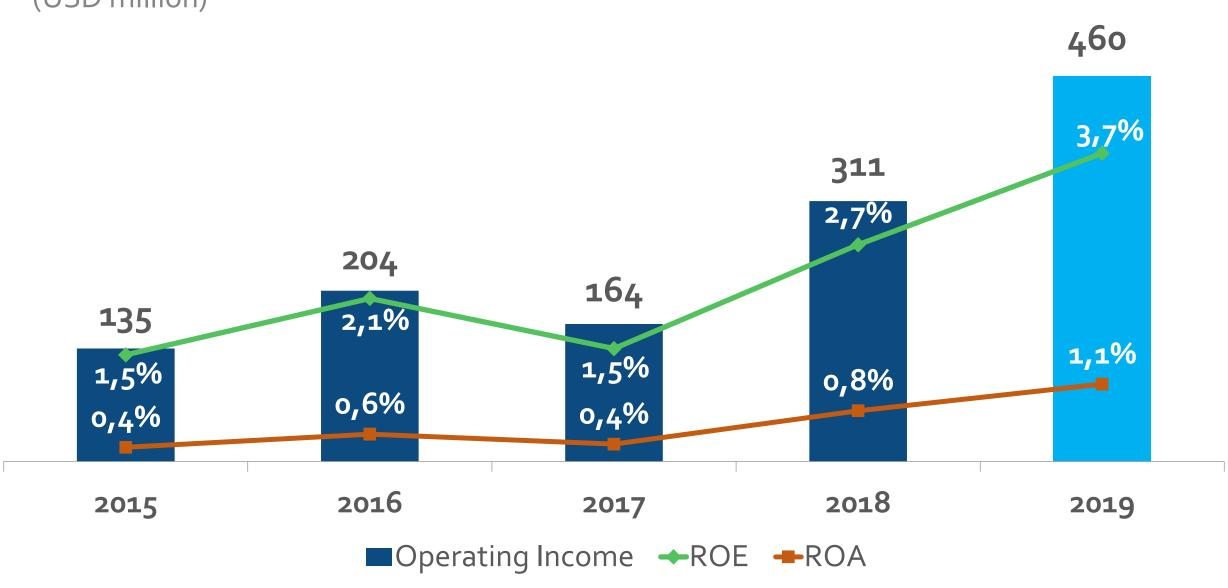


1999 2000 2001 2002 2003 2004 2005 2006 2007 2008 2009 2010 2011 2012 2013 2014 2015 2016 2017 2018



Consistent Profitability

(USD million)





CAF vs AAA Rated Multilateral Institutions

Multilateral Financial Institution

CAF's Ranking













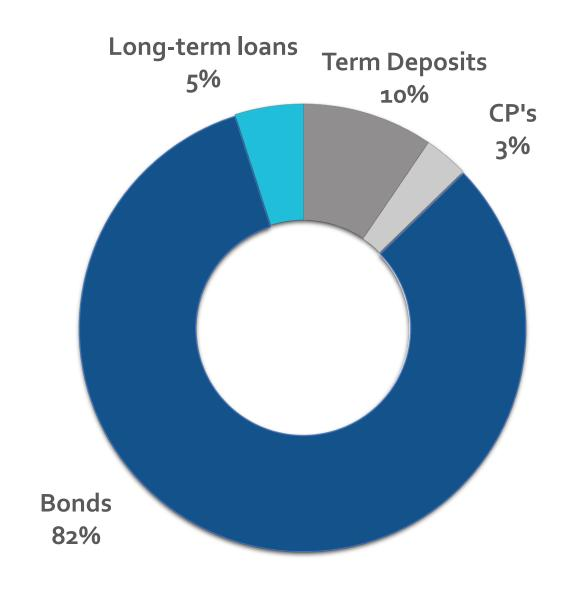
Ratings (Fitch/Moody's/S&P)		A+/Aa3/A+	AAA/Aaa/AAA	AAA/Aaa/AAA	AAA/Aaa/AAA	AAA/Aaa/AAA	AAA/Aaa/AAA
Equity / Assets (%)	1 st	30	25	21	27	26	10
Liquidity / Total Assets (%)	3 rd	33	25	37	16	47	18
Largest Exposure /Total Portfolio (%)	2 nd	14	17	20	16	19	9
Non-accrual loans/ Loan portfolio (%)	3 rd	0.5	2.6	2.6	0.0	4.6	0.2



Funding Strategy



Composition of Financial Liabilities



CAF's debt maturity profile is in line with the average life of its assets

Bond Strategy

Investor Diversification

- i) Capital market programs in place in strategic markets
- ii) Issuance of thematic bonds

Cost Optimization

Generate various reference points

Asset / Liability Duration Match

Use of private placements to modify the average duration of liabilities

Liquid Bonds in Secondary Market

Benchmark size issues



Capital Markets Programs

US Shelf

- Schedule B Issuer
- US Dollar Benchmark deals (USD 1-2 Bn)
- Tenors 3-10 years
- Included in relevant indexes
- Listed in LSE exchange

EMTN

- Benchmark deals in different currencies
- EUR, CHF, CAD, HKD
- Targeted and custom made notes
- Tenors 2-30 years
- Listed (when required)
- Standard documentation

Japan Shelf

- Samurai and Uridashi
- Tenors 2-10 years

AMTN

- Australian Dollar Benchmark deals
- Program size: AUD 2 Bn
- Targeted towards local and foreign investors

Domestic Programs

- Aimed to foster development of local financial markets
- Registered programs in Colombia, Peru, Mexico and Venezuela

Stand Alone Issues

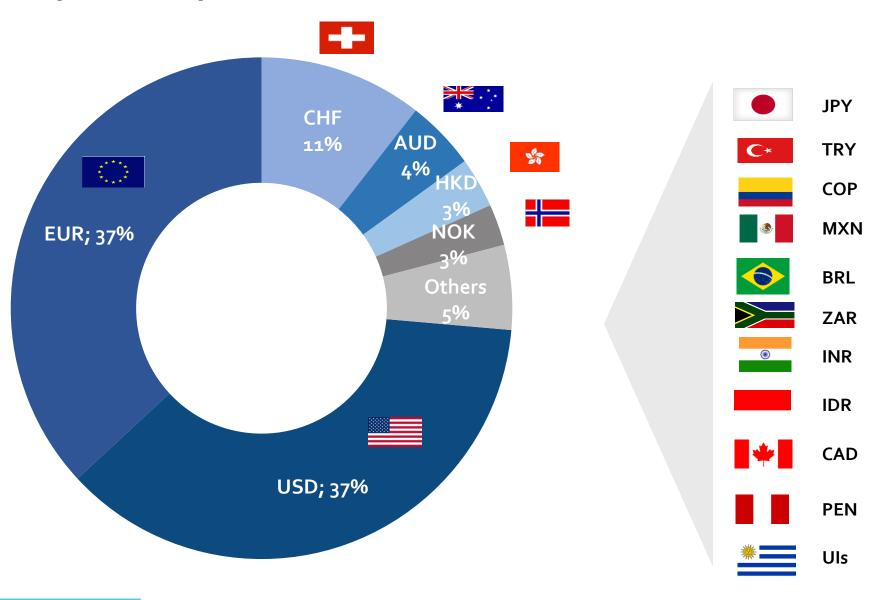
•Schuldschein, other





Active in Debt Capital Markets

Bonds by currency



Outstanding bonds for USD 23.4 bn in 17 different currencies



Recent Benchmark Issues



USD 1.25 bn – 3yr

3.25%

Maturity: 2022

(Issued February, 2019)

- Order book of USD 1.7 billion
- Main investors were central banks and official institutions



EUR 750 mm – 7yr 0.625%

Maturity: 2026

(Issued November, 2019)

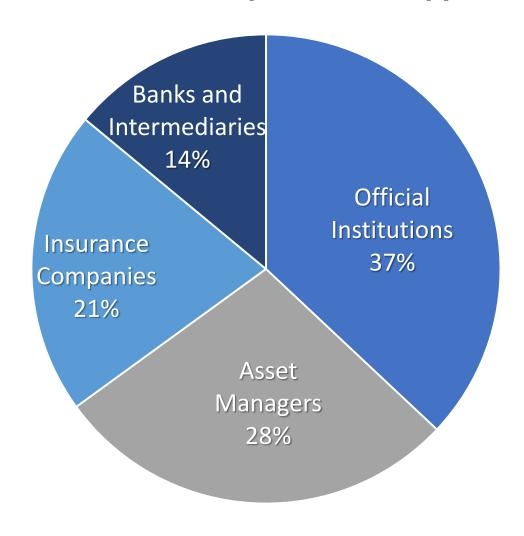
- CAF's first public Green Bond
- Seventh reference point of its Euro curve
- 61% of the investors were labeled as ESG investors

CAF's regular benchmark-size issuances are a testament to its strengthening credit history

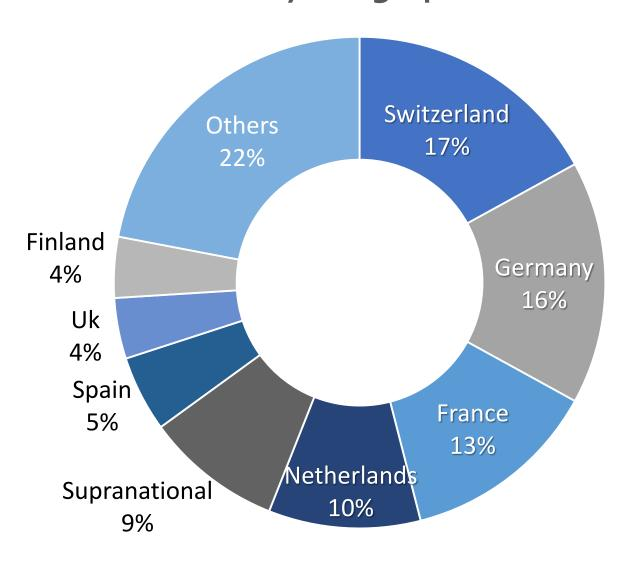


Investor Participation

Distribution by Investor Type



Distribution by Geographical Location





Recent Transactions

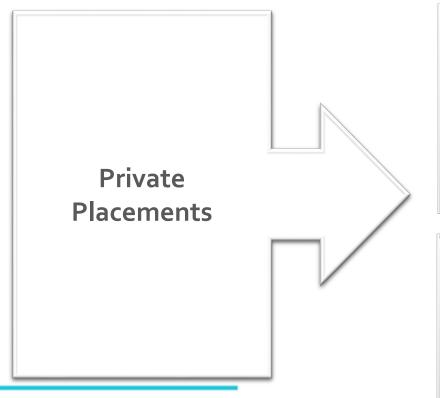








Public Transactions





















Social Responsible Investment

 Funding ESG related projects in the water and education sector for USD 350 million



Uridashi Market January 28, 2016



TRY 192 mn & ZAR 590 mn **Maturity 2020**

Samurai Market February 12, 2016



JPY 4.5 bn

Maturity 2026

Uridashi Market January 24, 2017



BRL 220.2 mn Maturity 2020

Education Bond June 28, 2019



USD 140 mm
Maturity 2029



CAF's Social Bond Program

In 2020, CAF created its Social Bond Program with a Use of Proceeds focused on the response to the COVID-19 outbreak.

The Framework has been set up in alignment with the Social Bond Principles (SBP). CAF is in the process of obtaining a Second-Party Opinion which will be available post-trade.

Use of Proceeds:


An amount equal to the net proceeds of the Notes under CAF's Social Bond Framework will be allocated towards the financing and/or refinancing of new and existing Eligible Expenditures. Eligible Expenditures may include loans and direct financing provided directly by CAF or by shareholder countries, including:

- a) Health System Support
- b) Emergency Economic Support

For more information please visit: https://www.caf.com/media/2678628/caf-s-social-bond-framework.pdf







Sustainability Strategy

- CAF promotes sustainable development within the region by addressing financial flows to green and social projects
- Supporting the Nationally Determined Contributions (NDC's) undertaken by member countries in the context of the Paris Climate agreement
- CAF has adopted the **UN Sustainable Development Goals (SDG)** as its own, with the conviction that Latin American countries can achieve a more inclusive, low carbon and resilient economy
- CAF is accredited as **an implementing agency by United Nations Funds** to mobilize resources to green projects from the following funds:







(accredited since July 2015)

(accredited since March 2014)

(accredited since April 2015)

Sustainability Report 2017-2018





CAF's Green Bond Program

- In 2018, CAF created its Green Bond Program. Since then, it has issued approximately USD 950 million in green bonds
- The framework follows the Green Bond Principles (GBP) and has a Second-Party opinion from Sustainalytics (May 2019)



• For more information please visit:

http://www.caf.com/en/investors/green-bonds-program/



Recent Green Bond program issuances:

November 13, 2019 EUR 750 MM



CAF 0.625% 2026 Public Transaction

November 15, 2018 USD 50 MM



CAF 3.73% 2023 Private Placement

August 14, 2018 USD 30 MM



CAF 3.385% 2023 Private Placement

May 25, 2018 COP 150 Bn / USD 52



CAF 6.75% 2028 Private Placement



Short-term Liabilities

USCP and **ECP** programs

- Ratings A1/P-1/F1+
- Size: USCP USD 2.0 bn ECP USD 3.0 bn
- •Tenors up to 1 year
- Dealers:
 - Bank of America
 - Barclays
 - Goldman Sachs
 - Credit Suisse



Bloomberg CAF<GO>

Term Deposits

- Clients: Corporate, Financial and Official Institutions
- Amounts vary between
 US\$1 500 million



Other Sources of Funding and Cooperation



Credit Facilities

- Agence Française de Développement (AfD)
- European Investment Bank (EIB)
- China Development Bank (CDB)
- India Exim Bank
- JBIC
- KFW Bankengruppe
- Korea Exim Bank
- Nordic Investment Bank (NIB)
- SEK Sweden



• Agence Française de **Technical Assistance** Développement

- BMZ KfW
- Caixa do Brasil
- European Commission LAIF
- FASEP France
- OFID Fund
- Agencia Española de Cooperación Internacional (AECID)



Funds

Green

• Green Climate Fund

 Global Environmental Fund (GEF)



Key Investment Factors



Key Investment Factors

- Solid Financial Profile
- Proven preferred creditor status for 50 years
- Currently rated Aa₃/A+/A+/AA
- Outstanding "Green and Social" credentials
- Offers relative value compared to its AAA peer's bonds











Disclaimer

This presentation is for informational purposes only; it does not constitute an offer to sell or solicitation of an offer to buy any of Corporación Andina de Fomento's securities in any jurisdiction to any person to whom it is unlawful to make such an offer or solicitation.

The information contained in this document is subject to changes, modifications, additions, clarifications and/or substitutions. Corporación Andina de Fomento ("CAF") is not responsible for the information contained in this presentation nor for the implications thereof that could be made. CAF does not guarantee, nor can it be held liable for, the content, or the accuracy, truthfulness or completeness, of the material in this document. Additionally, CAF shall under no circumstances be held liable for losses, damages, liabilities or expenses incurred or assumed as a result of the use of this document. CAF, in its sole discretion, may add, change or update this document and its contents without prior notice.

ACCORDINGLY, THE USE OF THIS DOCUMENT AND ITS CONTENTS IS THE EXCLUSIVE RESPONSBILITY OF THE USER, AT ITS OWN RISK. Potential users should conduct their own appropriate investigations and consult their legal, accounting and tax advisors in order to make an independent determination of the accuracy, completeness and veracity of the data contained herein and of the suitability and consequences of any use thereof.

Nothing in this presentation shall constitute nor shall be construed as a waiver of the immunities, privileges and exemptions granted to CAF by its Constitutive Agreement, by the agreements which CAF has entered or may enter with its shareholder countries, or by the legislation of those states.







www.caf.com @AgendaCAF